

STARK COUNTY INFLUENZA SNAPSHOT, WEEK 52

Week 52 ending January 2, 2010, with updates through 01/10/2010. All data are preliminary and may change as additional reports are received.

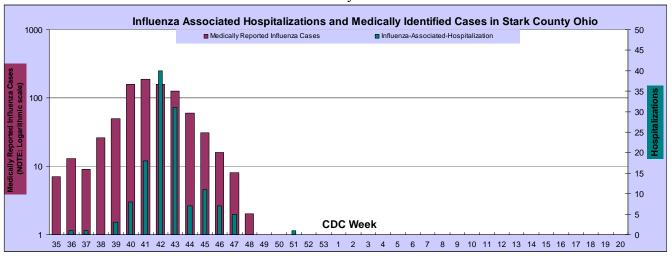
During week 52, (December 27 – January 2, 2010) local and national indicators of influenza activity continued to decrease in intensity. There were no influenza-associated hospitalizations reported and patient visits to area hospitals, sales of thermometers and other indicators all showed declining or nominal activity. Overall, State and National indicators remain low for this time of year.

- No individual influenza cases were reported by area physicians, laboratories or hospitals during week 52. (See graph 1 with logarithmic scale.)
- Of the 133 influenza-associated hospitalizations reported since CDC Week 35, (the official beginning of the 2009-2010 influenza season) 45 have been confirmed with 2009 Influenza A (H1N1). These cases range in age from ≤ 1 month to 80 years with a median of 42 years and an average of 41.4 years.
- Demographic information for the medically reported cases, not hospitalized is as follows: the average age is 16.7 years with a range of 4 months to 79 years and a median of 11 years. The majority, sixty-four percent, of individuals affected by this year's influenza strain continue to be in the age group of 5 to 24 years.
- Hospitalized cases ranged in age from ≤ 1 month to 80 years with a median of 37 years, and the age group with the highest percentage affected is the 25-50 year olds at 35%.
- Local Sentinel Providers, area physicians reporting the number of patient visits for Influenza-Like-Illness (ILI) in Stark County, reported very few visits the last week of 2009. The National level of ILI visits **decreased** to 2.4%, remaining just slightly above the National baseline of 2.3%. (See Graph 2)
- Emergency department visits by Stark County residents for both Constitutional and Respiratory (C and R) visits **increased slightly** to 21%. This average is below the expected for week 52 of 21.9%. The number of total patient visits by residents **increased slightly** and is within 4% of the expected levels for this time of year. (See Graph 3)
- For week 52, both sales of Cough/Cold (C/C) Products and Thermometers **remained steady** and are both below expected values for this time of year. (See Graphs 4 and 5)
- School Absenteeism reports are temporarily suspended, due to the winter break.
- The state of Ohio continued to report a geographic influenza activity level of **Sporadic**. Only one state, Alabama, continues to report Widespread influenza activity. Note: this indicator is reported to the CDC by each state and does not describe severity of disease.(See National Map)
- This season Ohio has identified one (1) influenza A/H1, one (1) influenza A/H3, and 1185 Pandemic A/H1 isolates. Nationally, the CDC identified 97.5% of isolates as 2009 influenza A (H1N1), 2.5% were identified as influenza B.
- National Pneumonia and Influenza (P & I) Mortality Surveillance **decreased** to 7.4% of all deaths reported through the 122 Cities Mortality Reporting System as due to P & I. This percentage is **below** the epidemic threshold, currently at 7.5%.
- The state of Ohio has reported ten influenza-associated pediatric deaths: one from Athens County, three from Cuyahoga County, one from Fayette County, two from Franklin County, one from Henry County, one from Summit County, and one from Warren County. Seven of these mortalities had confirmed pandemic (H1N1) 2009 infection (through 12/30/09). As a nation, the CDC reports a total of 229 pediatric deaths just this season.

For questions, or to receive this report weekly by email, send requests to either chenning@cantonhealth.org or schanzk@starkhealth.org.

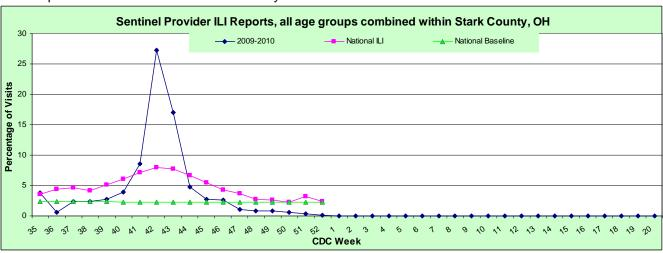
Graph 1: Influenza Cases reported to Local Health Departments

Note: Influenza is only reportable if associated with a hospitalization; therefore, this only represents a small number of actual influenza cases in Stark County.

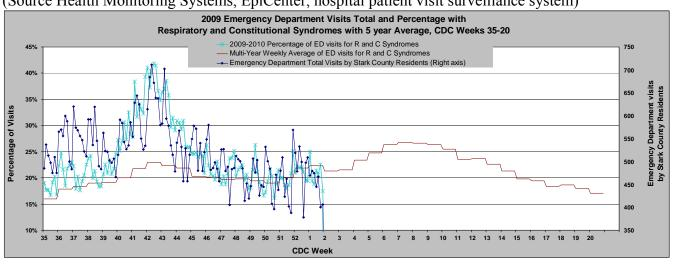


Graph 2: Sentinel Provider Reported Influenza-Like-Illness in Stark County

Sentinel Providers-An influenza sentinel provider conducts surveillance for influenza-like illness (ILI) in collaboration with the state health department and the Centers for Disease Control and Prevention (CDC). Data reported by Stark Counties 4 provider's s are combined with other influenza surveillance data to provide a national picture of influenza virus and ILI activity.

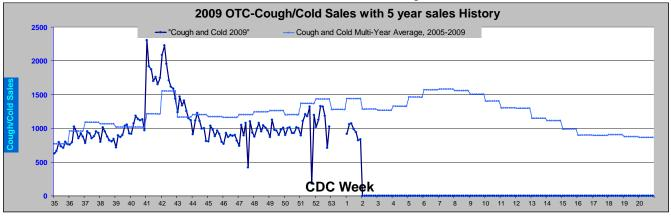


Graph 3: Emergency Department Visits for combined Respiratory and Constitutional Syndromes (Source Health Monitoring Systems, EpiCenter, hospital patient visit surveillance system)



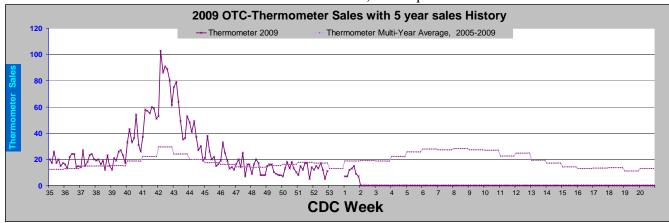
Graph 4: Over-The-Counter Sales of Cough/Cold Product Sales in Stark County

Source: RODS Real time Outbreak Disease Surveillance, Retail pharmaceutical sales.



Graph 5: Over-The-Counter Sales of Thermometers in Stark County

Source: RODS Real time Outbreak Disease Surveillance, Retail pharmaceutical sales.



Graph 6: School Absenteeism, 2009-2010, Stark County, Ohio. (Not applicable during weeks 51 and 52) (Source: Voluntary reporting by area public and private schools. Schools report overall absenteeism and five illness categories including influenza –like-illness and gastrointestinal illness.)

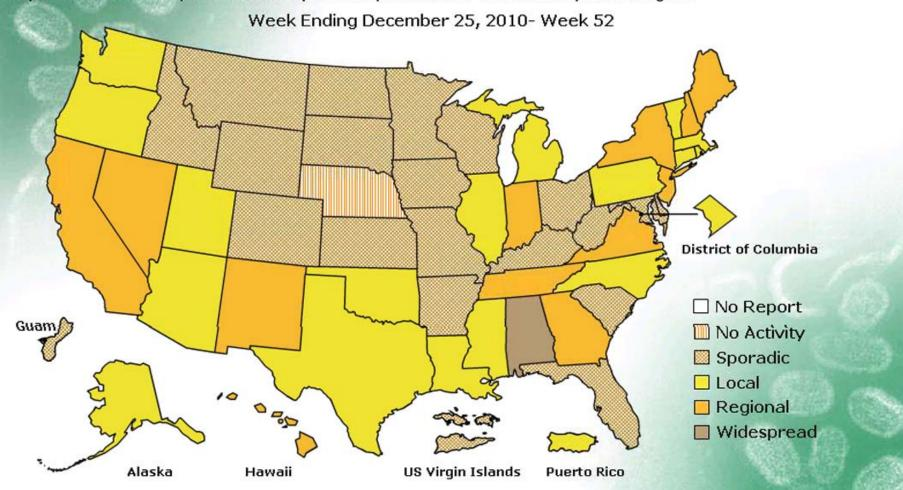
Map Weekly Influenza Activity Estimates Reported by State and Territorial Epidemiologists

(Source: http://www.cdc.gov/flu/weekly)

FLUVIEW



A Weekly Influenza Surveillance Report Prepared by the Influenza Division Weekly Influenza Activity Estimates Reported by State and Territorial Epidemiologists*



^{*}This map indicates geographic spread and does not measure the severity of influenza activity.